



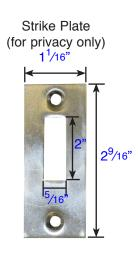
### **Pocket Door Mortise Locks - Classic**

Keyed - (2103) Passage - (2104) Privacy - (2105) Dummy - (2106)

- Fits standard door thickness 1<sup>3</sup>/<sub>8</sub>" to 1<sup>3</sup>/<sub>4</sub>"
  ( Must Specify Door Thickness)
- Plates are ½16" Thick







2" Screw-to-Screw 1/16" Thick

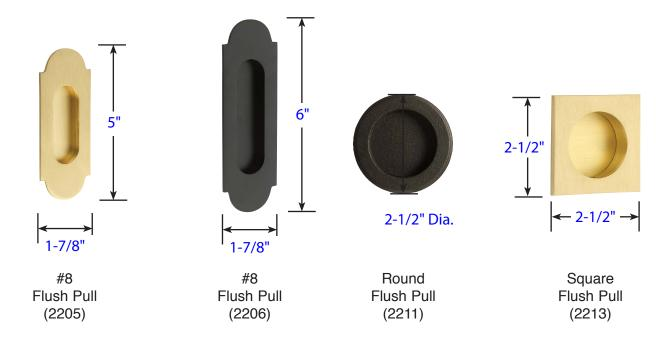
# Passage Function (2101)

- Fits door thickness 13/8" to 13/4"
- Standard rectangular door prep 2 5/8" x 13/4"

# **Privacy Function** (2102)

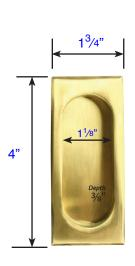
- Fits door thickness 13/8" to 13/4"
- Standard rectangular door prep 2 5/8" x 13/4"
- · Complete with strikeplate







Edge Pull with Screws (2221)



Rectangular Flush Pull (2201)

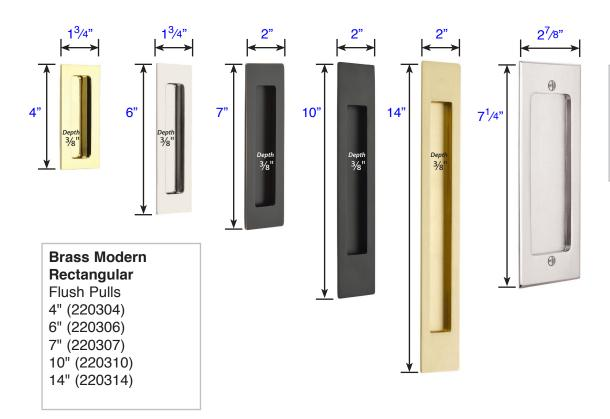


Classic Rectangular Flush Pull (2216)

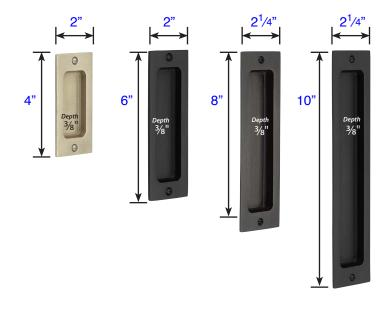


Narrow Oval Flush Pull (2212)






# Brass Modern Rectangular Flush Pulls 27/8" x 71/4" (2215)



# Sandcast Bronze Rustic Modern Rectangular Flush Pulls 4" (220404) 6" (220406) 8" (220408) 10" (220410)

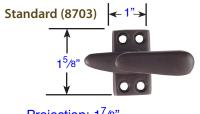


# **Cabinet Latch**

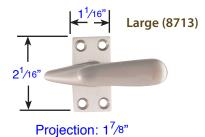


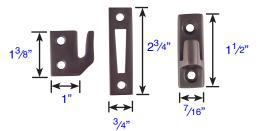
Cabinet Latch (2270)

### **Solid Brass Casement Latches**

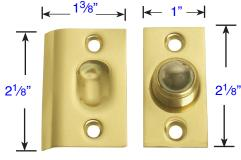


Projection: 17/8"

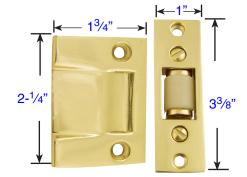




### **Door Catch**



Ball Catch with Strike & Screws (8802)



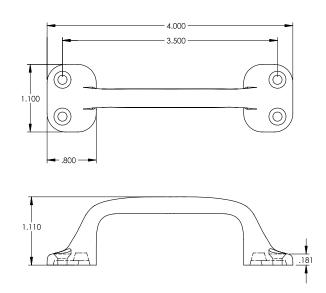
Roller Catch with Strike & Screws (8801)

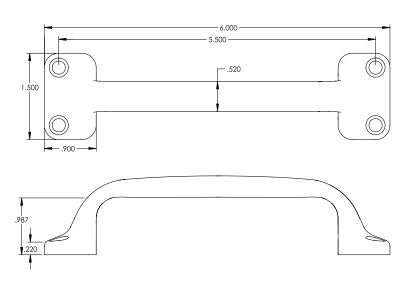




# **Window Utility Pulls**

Description	Product Code
4" Window, Utility Pulls	2244
6" Window, Utility Pulls	2246



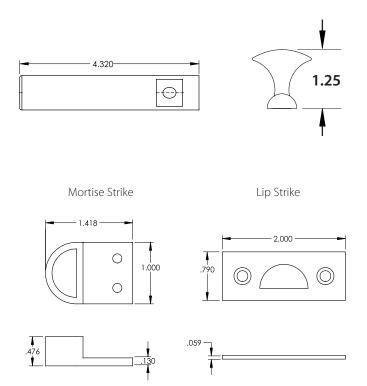






### 4" Dutch Door Bolts

Description	Product Code
4" Dutch Door Bolt	8516




> **Supplied with 2 Types of Strike Plates with Screws.** Strikes & Screws are **NOT** sold separately.

# **Patio Door Bolts, Keyed**

Description	Product Code
Silver	206011
Bronze	206012
White	206016
Black	206017

# Patio Door Bolts, Non-Keyed

Description	Product Code
Silver	206511
Bronze	206512
White	206516



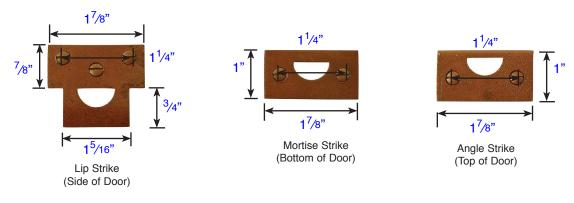




### **Solid Brass Surface Bolts**

Description	Product Code
6" Surface Bolt	8511
8" Surface Bolt	8515
12" Surface Bolt	8512
18" Surface Bolt	8513
24" Surface Bolt	8514

### **Surface Bolts Strike Plates**

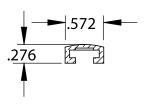


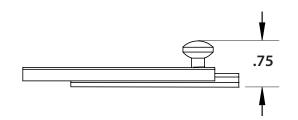


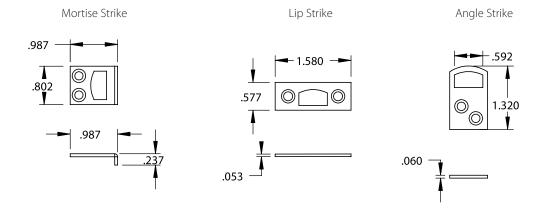
### **Concealed Screw Surface Bolts**

Description	Product Code
4" Concealed Screw Surface Bolt	8527
6" Concealed Screw Surface Bolt	8528
8" Concealed Screw Surface Bolt	8529
12" Concealed Screw Surface Bolt	8530





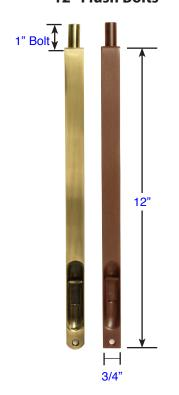





> Supplied with 3 Types of Strike Plates with Screws. Strikes & Screws are NOT sold separately.

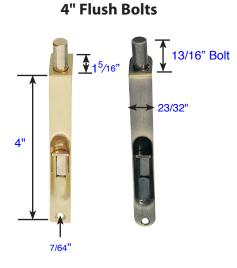


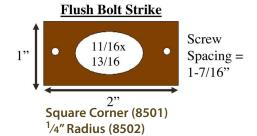
# 12" Flush Bolts





<sup>5</sup>/16"



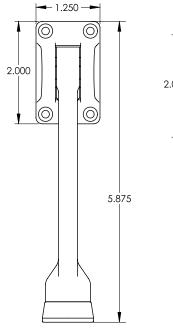


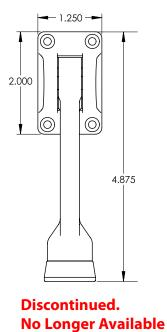




## Kickdown Door Holders with Screws

Description	Product Code
5" Kickdown Door Holder	2264
5" Kickdown Door Holder	2265

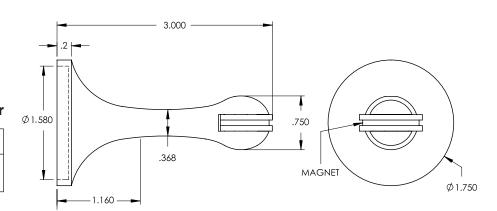






# 3" Magnetic Door Stop & Holder

Product Code	
2256	





### **Door Stops** with Screws

Description	Product Code
Half Dome	2251
Goose Style	2253

Half Dome Door Stop (2251)

Goose Style Door Stop (2253)



2<sup>7</sup>/8" Tall

1" Projection (tall) 1<sup>13</sup>/<sub>16</sub>" Base Diameter

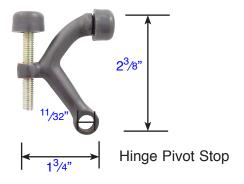
**Door Stops** 

Description	Product Code
3"	2232
4"	2231



# **Hinge Pivot Stop**

Description	Product Code
Hinge Pivot Stop	2241
Extended Button Tip (Used on Solid Brass Hinges)	2242







## **Cylinder Floor Bumpers** with Screws

Description	Product Code
1½" Cylinder	2257
2" Cylinder	2258





# **Cylinder Floor Bumpers** with Dome Cap with Screws

Description	Product Code
1½" Cylinder	2259
2" Cylinder	2260



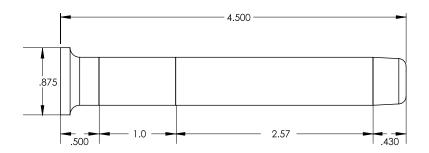




# **Extendable Baseboard Door Bumper**

Product Code	
2233	

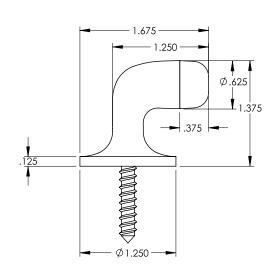
>> Includes 3", 1", and ½" base with 2" screw






# Floor Door Bumper

•
Product Code
2254

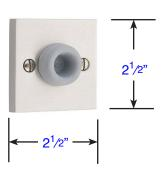




Brass Wall Bumper with #8 Rosette (2255)



Brass Wall Bumper with Square Rosette (2255)



Brass Wall Bumper with Regular Rosette (2255)



Sandcast Bronze Wall Bumper with #2 Rosette (2255)




• Same dimensions for rosettes & doorbell buttons



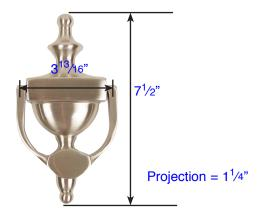
### **Solid Brass Mail Slot**

### Solid Brass Mail Slot (2280)



### **Door Knockers**

### Solid Brass Door Knocker Urn Style (2620)



Note: We recommend that US3 finish be selected for those who intend to have the door knocker engraved. Emtek does not offer engraving services at this time

# Bronze Door Knocker with 4" Ring Pull (86060)



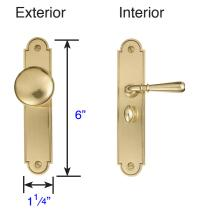
### **Solid Brass Door Viewer**

# Solid Brass Door Viewer (2610)

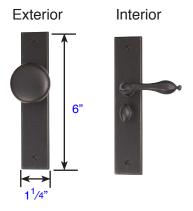


• Fits standard door thickness 13/8" to 2" ( not available for thicker door)





Arch Style Brass (2290) Bronze (2290)



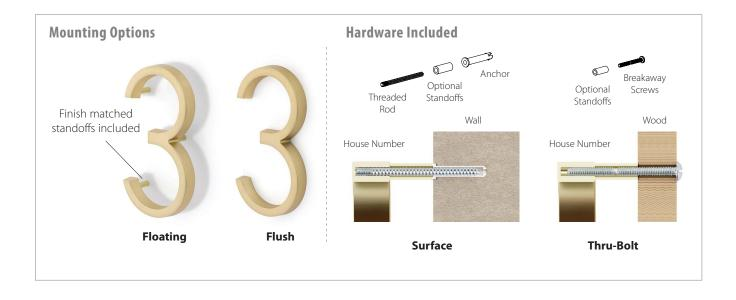
Rectangular Style Brass (2291) Bronze (2291)

Exterior & Interior Clearance: <sup>3</sup>/<sub>4</sub>" Projection: 1<sup>5</sup>/<sub>8</sub>" Lever Length: 2<sup>5</sup>/<sub>8</sub>" Knob Diameter: 1<sup>11</sup>/<sub>16</sub>"

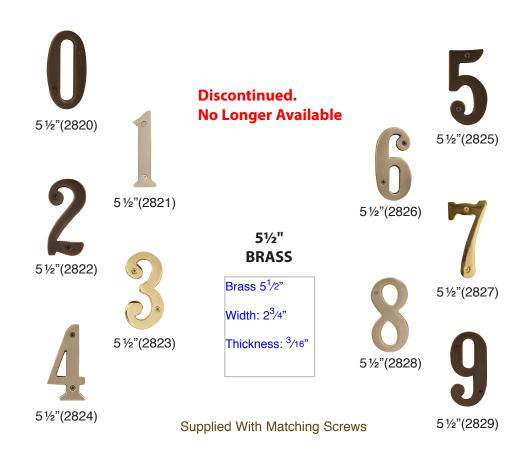
Door Thickness Specifications: 1"-13/4"

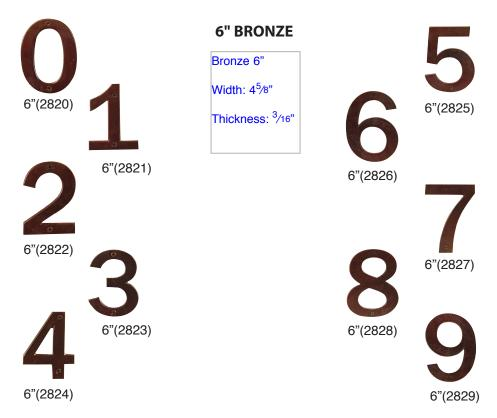










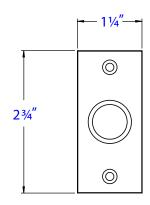




# Discontinued. No Longer Available

Supplied With Matching Screws & Lighted Button



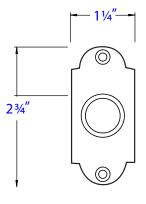


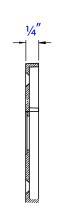


Screw to Screw: 2<sup>1</sup>/10" Small Rectangular Style (2464)

# Discontinued. No Longer Available







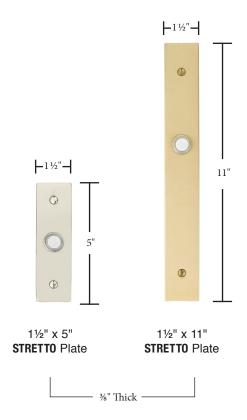
Screw to Screw: 2<sup>1</sup>/<sub>4</sub>" Small #1 Style (2461)

### \*Note:

These are the dimensions for these two styles only. All other doorbell button rosettes are the same dimensions as the passage/privacy rosettes.



### Supplied With Matching Screws & Lighted Button



### \*Note:

These are the dimensions for these two styles only. All other doorbell button rosettes are the same dimensions as the passage/privacy rosettes.