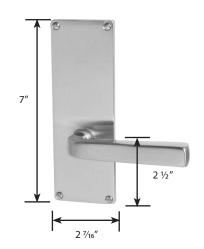
#### **Modern** Plates are 3/8" Thick

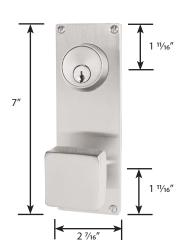
## Non-Keyed

Passage (8111) Privacy (8211) Dummy (8011)

## Keyed 3 5%" C-to-C

Single Cylinder (8112) Double Cylinder (8212) Dummy (8012)






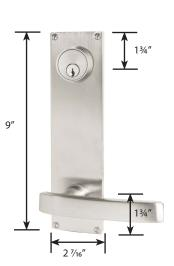
## Non-Keyed

Passage (8113) Privacy (8213) Dummy (8013)

## Keyed 5 ½" C-to-C

Single Cylinder (8114)
Double Cylinder (8214)
Dummy (8014)



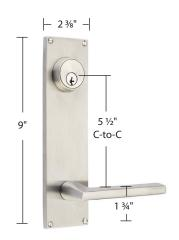


## **Stainless Steel** Plates are %" Thick

## Non-Keyed Passage (S801) Privacy (S802) Dummy (S800)

# Keyed 5 ½" C-to-C Single Cylinder (S811) Double Cylinder (S812) Dummy (S810)

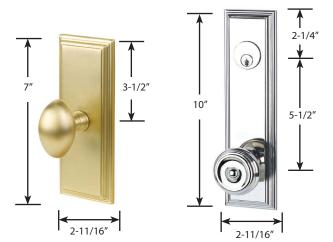






## Wilshire Plates are 1/2" Thick


Non-Keyed Passage (8135) Privacy (8235) Dummy (8035) Keyed 5-1/2" C-to-C Single Cylinder (8821) Double Cylinder (8822) Dummy (8820)



## **Quincy** Plates are %" Thick

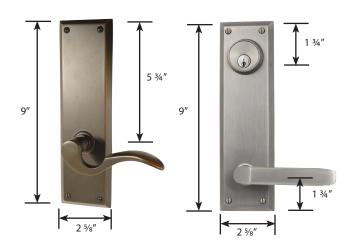
### Non-Keyed Passage (8104) Privacy (8204) Dummy (8054)

## Keyed 3 %" C-to-C Single Cylinder (8080) Double Cylinder (8081) Dummy (8085)



## Non-Keyed Passage (8704) Privacy (8804) Dummy (8854)

## Keyed 5 1/2" C-to-C Single Cylinder (8980) Double Cylinder (8981) Dummy (8985)






#### **Delaware** Plates are 3%" Thick

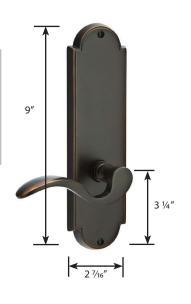
## Non-Keyed Passage (8016) Privacy (8026) Dummy (8006)

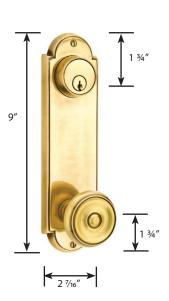
# Keyed 3 %" C-to-C Single Cylinder (8066) Double Cylinder (8166) Dummy (8061)



### Non-Keyed Passage (8716) Privacy (8816) Dummy (8898)

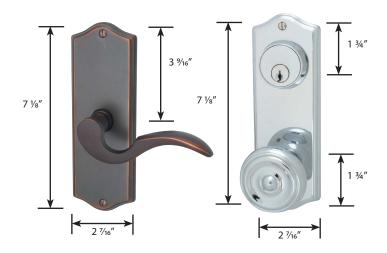
## Keyed 5 1/2" C-to-C Single Cylinder (8996) Double Cylinder (8997) Dummy (8856)





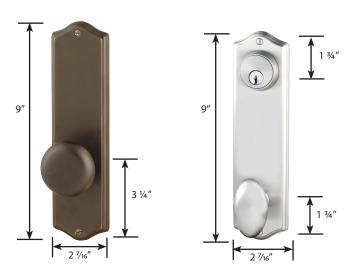
## **Colonial** Plates are 3/8" Thick

Non-Keyed Passage (8010) Privacy (8020) Dummy (8001) Keyed
3 %" C-to-C
Single Cylinder (8060)
Double Cylinder (8160)
Dummy (8065)



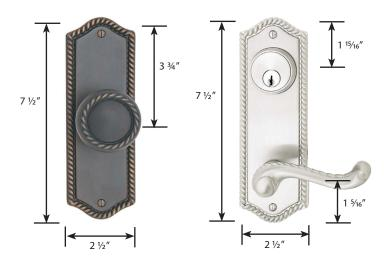
Non-Keyed

Passage (8711) Privacy (8811) Dummy (8851) Keyed 5 1/2" C-to-C Single Cylinder (8990) Double Cylinder (8991) Dummy (8995)

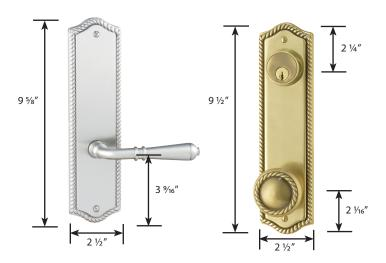


#### Rope Plates are 3/8" Thick

Non-Keyed Passage (7109) Privacy (7209) Dummy (7059) Keyed 3 %" C-to-C Single Cylinder (7090) Double Cylinder (7091) Dummy (7095)

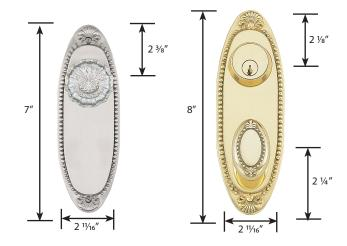


Non-Keyed Passage (7710) Privacy (7810) Dummy (7850) Keyed 5 1/2" C-to-C Single Cylinder (7990) Double Cylinder (7991) Dummy (7995)



#### **Oval Beaded** Plates are 3%" Thick


Non-Keyed Passage (8105) Privacy (8205) Dummy (8055) Keyed
3 %" C-to-C
Single Cylinder (6010)
Double Cylinder (6011)
Dummy (6015)



**Trenton** Plates are ½" Thick

#### **DISCONTINUED. NO LONGER AVAILABLE.**

Non-Keyed Passage (8109) Privacy (8209) Dummy (8059) Keyed
5 1/2" C-to-C
Single Cylinder (6030)
Double Cylinder (6031)
Dummy (6035)




#### **Belmont** Plates are \%" Thick

## Non-Keyed

Passage (8102) Privacy (8202) Dummy (8052)

## Keyed 3 %" C-to-C Single Cylinder (8070) Double Cylinder (8071) Dummy (8075)



## Victoria Plates are %" Thick

Non-Keyed Passage (8103) Privacy (8203) Dummy (8053) Keyed 3 %" C-to-C Single Cylinder (8090) Double Cylinder (8091) Dummy (8095)

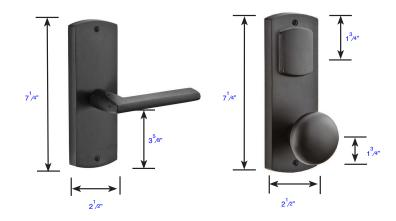




#### Missoula Plates are ½" Thick

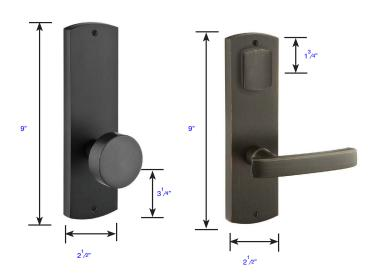
**Non-Keyed** Passage (71023) Privacy (72023) Dummy (70063)

Keyed 3 5/8" C-to-C Single Cylinder (7370) Double Cylinder (7371) Dummy (7375)



**Non-Keyed** Passage (7522) Privacy (7622) Dummy (7562)

Keyed 5 1/2" C-to-C Single Cylinder (7570) Double Cylinder (7571) Dummy (7575)

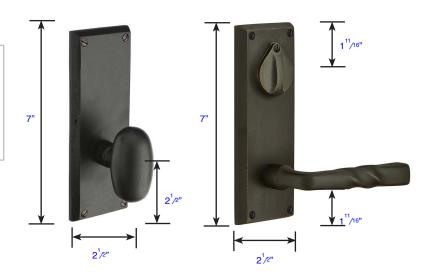




## Rectangular Plates are 1/2" Thick

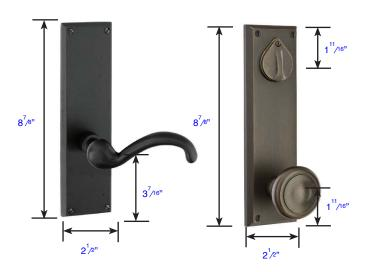
**Non-Keyed** Passage (71013) Privacy (72013) Dummy (70053)

Keyed 3 5/8" C-to-C Single Cylinder (7360) Double Cylinder (7361) Dummy (7365)



**Non-Keyed** Passage (7512) Privacy (7612) Dummy (7552)

Keyed 5 1/2" C-to-C Single Cylinder (7560) Double Cylinder (7561) Dummy (7565)

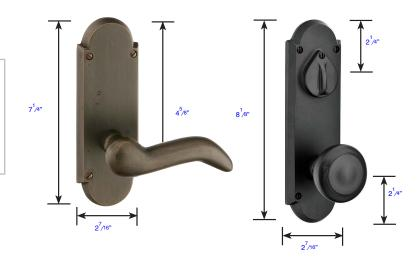




## Sandcast Bronze #5 Plates are ½" Thick

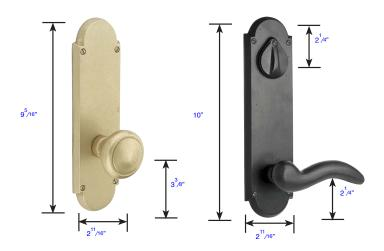
### Non-Keyed Passage (7107) Privacy (7207) Dummy (7057)

## Keyed 3 5/8" C-to-C Single Cylinder (7070) Double Cylinder (7071) Dummy (7075)



## **Non-Keyed** Passage (7707) Privacy (7807) Dummy (7757)

## Keyed 5 1/2" C-to-C Single Cylinder (7670) Double Cylinder (7671) Dummy (7675)






## Wrought Steel #5 Plates are 1/2" Thick

Non-Keyed Passage (7105) Privacy (7205) Dummy (7055)

Keyed 3 5/8" C-to-C Single Cylinder (7010) Double Cylinder (7011) Dummy (7015)

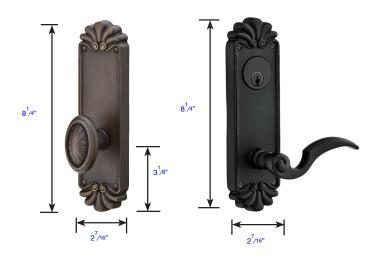




## **Tuscany #16** Plates are 3/8" Thick

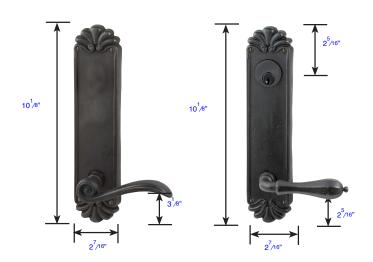
Non-Keyed Passage (6102) Privacy (6202) Dummy (6052)

Keyed 3 5/8" C-to-C Single Cylinder (6020) Double Cylinder (6021) Dummy (6025)



**Non-Keyed** Passage (6702) Privacy (6802) Dummy (6752)

Keyed 5 1/2" C-to-C Single Cylinder (6620) Double Cylinder (6621) Dummy (6625)



# **Door Thickness Specifications** - Sideplate Locksets



#### **Brass Non-Keyed Plates (Passage/Privacy)**

Delaware (8016/8026 & 8716/8816), Colonial (8010/8020 & 8711/8811), Belmont (8102/8202), Quincy (8104/8204 & 8704/8804), Victoria (8103/8203), Oval Beaded (8105/8205), Rope (7109/7209 & 7710/7810), Modern (8111/8112 & 8113/8213)

- Standard Door Thickness: 1¼"- 2"
   Standard Components:
- Privacy Pin (for privacy sets)
- Inside Passage Half Spindle
- 1" Wood Screws
- Threaded Tubes & Machine Screws supplied upon request for Hollow-Core Doors
- Full-Lip Strike Plate

- Extended Door Thickness: 2"- 3" Extended Components:
- Privacy Pin w/ Extensions (for privacy sets)
- Long Inside Passage Half Spindle
- 1" Wood Screws
- Threaded Tubes & Machine Screws supplied upon request for Hollow-Core Doors
- Extended Full-Lip Strike Plate

#### **Brass Keyed Plates, Single Cylinder**

Delaware (8066/8996), Colonial (8060/8990), Belmont (8070), Quincy (8080/8980), Victoria (8090), Oval Beaded (6010), Rope (7090/7990), Modern (8112/8114)

- Standard Door Thickness: 1¼" 1¾"
   Standard Components:
- Single Cylinder Tailpiece
- Inside Passage Half Spindle
- 1" Wood Screws
- Threaded Tubes & Machine Screws supplied upon request for Hollow-Core Doors
- 2¼" Deadbolt Mounting Screws
- Full-Lip Strike Plate
- Deadbolt Strike Plate

- Extended Door Thickness: 1¾"- 2¼" Extended Components:
- Long Single Cylinder Tailpiece
- Long Inside Passage Half Spindle
- 1" Wood Screws
- Threaded Tubes & Machine Screws supplied upon request for Hollow-Core Doors
- 2½" Deadbolt Mounting Screws
- Extended Full-Lip Strike Plate
- Deadbolt Strike Plate

- Extended Door Thickness: 21/4" 23/4" Extended Components:
- Extra Long Single Cylinder Tailpiece
- Extra Long Inside Passage Half Spindle
- 1" Wood Screws
- Threaded Tubes & Machine Screws supplied upon request for Hollow-Core Doors
- 3" & 3½" Deadbolt Mounting Screws
- Extended Full-Lip Strike Plate
- Deadbolt Strike Plate

#### **Brass Keyed Plates, Double Cylinder**

Delaware (8166/8997), Colonial (8160/8991), Belmont (8071), Quincy (8081/8981), Victoria (8091), Oval Beaded (6011), Rope (7091/7991), Modern (8212/8214)

- Standard Door Thickness: 1%"- 1¾"
   Standard Components:
- Double Cylinder Tailpiece
- Inside Passage Half Spindle
- 1" Wood Screws
- Threaded Tubes & Machine Screws supplied upon request for Hollow-Core Doors
- 3" Deadbolt Mounting Screws
- Full-Lip Strike Plate
- Deadbolt Strike Plate

- Extended Door Thickness: 13/4" 21/2" Extended Components:
- Long Double Cylinder Tailpiece
- Long Inside Passage Half Spindle
- 1" Wood Screws
- Threaded Tubes & Machine Screws supplied upon request for Hollow-Core Doors
- 3½" Deadbolt Mounting Screws
- Extended Full-Lip Strike Plate
- Deadbolt Strike Plate

# **Door Thickness Specifications** - Sideplate Locksets



#### **Trenton Keyed Plates, Single Cylinder (6030)**

- Standard Door Thickness: 1%"- 2\%" **Standard Components:**
- Single Cylinder Tailpiece
- Inside Passage Half Spindle
- 1" Wood Screws
- Threaded Tubes & Machine Screws supplied upon request for Hollow-Core Doors
- 21/4" Deadbolt Mounting Screws
- Full-Lip Strike Plate
- Deadbolt Strike Plate

- Extended Door Thickness: 1¾"- 2¾" Extended Components:
- Long Single Cylinder Tailpiece
- Long Inside Passage Half Spindle
- 1" Wood Screws
- Threaded Tubes & Machine Screws supplied upon request for Hollow-Core Doors
- 21/2" & 3" Deadbolt Mounting Screws
- Extended Full-Lip Strike Plate
- Deadbolt Strike Plate

#### Trenton (Brass), Keyed Plates, Double Cylinder (6031)

- Standard Door Thickness: 1%"- 2"
   Standard Components:
- Double Cylinder Tailpiece
- Inside Passage Half Spindle
- 1" Wood Screws
- Threaded Tubes & Machine Screws supplied upon request for Hollow-Core Doors
- 2½" Deadbolt Mounting Screws
- Full-Lip Strike Plate
- Deadbolt Strike Plate

- Extended Door Thickness: 2"- 25%" Extended Components:
- Long Double Cylinder Tailpiece
- Long Inside Passage Half Spindle
- 1" Wood Screws
- Threaded Tubes & Machine Screws

supplied upon request for Hollow-Core Doors

- 3" Deadbolt Mounting Screws
- Extended Full-Lip Strike Plate
- Deadbolt Strike Plate

## Cast Bronze Non-Keyed Plates (Passage/Privacy)

Sandcast Bronze #5 (7107/7207 & 7707/7807), Rectangular (71013/72013 & 7512/7612), Tuscany #16 (6102/6202 & 6702/6802) Missoula (71023/72023, 7522/7622)

- Standard Door Thickness: 11/4" 2"
  Standard Components:
- Privacy Pin (for privacy sets)
- Inside Passage Half Spindle
- 1" Wood Screws
- Threaded Tubes & Machine Screws supplied upon request for Hollow-Core Doors
- Full-Lip Strike Plate

- Extended Door Thickness: 2"- 3" Extended Components:
- Privacy Pin w/ Extensions (for privacy sets)
- Long Inside Passage Half Spindle
- 1" Wood Screws
- Threaded Tubes & Machine Screws supplied upon request for Hollow-Core Doors
- Extended Full-Lip Strike Plate

#### **Cast Bronze Keyed Plates, Single Cylinder**

Sandcast Bronze #5 (7070/7670), Rectangular (7360/7560), Tuscany #16 (6020/6620), Missoula (7370/7570)

- Standard Door Thickness: 1%"- 2" Standard Components:
- Single Cylinder Tailpiece
- Inside Passage Half Spindle
- 1" Wood Screws
- Threaded Tubes & Machine Screws supplied upon request for Hollow-Core Doors
- 21/4" Deadbolt Mounting Screws
- Full-Lip Strike Plate
- Deadbolt Strike Plate

- Extended Door Thickness: 2"- 2%" Extended Components:
- Long Single Cylinder Tailpiece
- Long Inside Passage Half Spindle
- 1" Wood Screws
- Threaded Tubes & Machine Screws supplied upon request for Hollow-Core Doors
- 2½" Deadbolt Mounting Screws
- Extended Full-Lip Strike Plate
- Deadbolt Strike Plate

- Extended Door Thickness: 2%"- 3" Extended Components:
- Extra Long Single Cylinder Tailpiece
- Extra Long Inside Passage Half Spindle
- 1"Wood Screws
- Threaded Tubes & Machine Screws supplied upon request for Hollow-Core Doors
- 3" & 31/2" Deadbolt Mounting Screws
- Extended Full-Lip Strike Plate
- Deadbolt Strike Plate

<sup>\*</sup> Part # DB4-COLLAR32 Available for 1%"Thick Doors

# **Door Thickness Specifications** - Sideplate Locksets



#### **Cast Bronze Keyed Plates, Double Cylinder**

Sandcast Bronze #5 (7071/7671), Rectangular (7361/7561), Tuscany #16 (6021/6621), Missoula (7371/7571)

- Standard Door Thickness: 1½"- 2"
   Standard Components:
- Single Cylinder Tailpiece
- Inside Passage Half Spindle
- 1" Wood Screws
- Threaded Tubes & Machine Screws supplied upon request for Hollow-Core Doors
- 2½" Deadbolt Mounting Screws
- Full-Lip Strike Plate
- Deadbolt Strike Plate

- Extended Door Thickness: 2"- 2½" Extended Components:
- Long Double Cylinder Tailpiece
- Long Inside Passage Half Spindle
- 1" Wood Screws
- Threaded Tubes & Machine Screws supplied upon request for Hollow-Core Doors
- 3" Deadbolt Mounting Screws
- Extended Full-Lip Strike Plate
- Deadbolt Strike Plate

- Extended Door Thickness: 2½"- 2¾"
  Extended Components:
- Long Double Cylinder Tailpiece
- Long Inside Passage Half Spindle
- 1" Wood Screws
- Threaded Tubes & Machine Screws supplied upon request for Hollow-Core Doors
- 3½" Deadbolt Mounting Screws
- Extended Full-Lip Strike Plate
- Deadbolt Strike Plate

#### **Wrought Steel #5 Keyed Plates, Double Cylinder (7011)**

- Standard Door Thickness: 15%"- 134" Standard Components:
- Double Cylinder Tailpiece
- Inside Passage Half Spindle
- 1" Wood Screws
- Threaded Tubes & Machine Screws supplied upon request for Hollow-Core Doors
- 3" Deadbolt Mounting Screws
- Full-Lip Strike Plate
- Deadbolt Strike Plate

- Extended Door Thickness: 1¾"- 2¾" Extended Components:
- Long Double Cylinder Tailpiece
- Long Inside Passage Half Spindle
- 1" Wood Screws supplied upon request for Hollow-Core Doors
- 3½" Deadbolt Mounting Screws
- Extended Full-Lip Strike Plate
- Deadbolt Strike Plate

#### Wrought Steel Non-Keyed Plate (Passage/Privacy) (7105/7205)

- Standard Door Thickness: 11/4"- 13/4" Standard Components:
- Privacy Pin (for privacy sets)
- Inside Passage Half Spindle
- 1" Wood Screws
- Threaded Tubes & Machine Screws supplied upon request for Hollow-Core Doors
- Full-Lip Strike Plate

- Extended Door Thickness: 1¾"- 2¾" Extended Components:
- Privacy Pin w/Extension (for privacy sets)
- Long Inside Passage Half Spindle
- 1" Wood Screws supplied upon request for Hollow-Core Doors
- Extended Full-Lip Strike Plate
- Extended Door Thickness: 1¾"- 2¾" Extended Components:
- Privacy Pin w/Extension (for privacy sets)
- Long Inside Passage Half Spindle
- 1" Wood Screws
- Threaded Tubes & Machine Screws supplied upon request for Hollow-Core Doors
- Extended Full-Lip Strike Plate

#### Wrought Steel #5 Keyed Plates, Single Cylinder (7010)

- Standard Door Thickness: 1½"- 1¾" Standard Components:
- Single Cylinder Tailpiece
- Inside Passage Half Spindle
- 1" Wood Screws
- Threaded Tubes & Machine Screws supplied upon request for Hollow-Core Doors
- 21/4" Deadbolt Mounting Screws
- Full-Lip Strike Plate
- Deadbolt Strike Plate

- Extended Door Thickness: 1¾" 2¼" Extended Components:
- Long Single Cylinder Tailpiece
- Long Inside Passage Half Spindle
- 1" Wood Screws
- Threaded Tubes & Machine Screws supplied upon request for Hollow-Core Doors
- 21/2" Deadbolt Mounting Screws
- Extended Full-Lip Strike Plate
- Deadbolt Strike Plate

- Extended Door Thickness: 21/4" 23/4" Extended Components:
- Extra Long Single Cylinder Tailpiece
- Extra Long Inside Passage Half Spindle
- 1" Wood Screws
- Threaded Tubes & Machine Screws supplied upon request for Hollow-Core Doors
- 3" Deadbolt Mounting Screws
- Extended Full-Lip Strike Plate
- Deadbolt Strike Plate